





2022 3 Months Investor Presentation

27.04.2022



Disclaimer



İskenderun Demir ve Çelik A.Ş. (İsdemir) may, when necessary, make written or verbal announcements about forward-looking information, expectations, estimates, targets, assessments and opinions. Isdemir has made the necessary arrangements about the amounts and results of such information through its Disclosure Policy. As stated in related policy, information contained in forward-looking statements, whether verbal or written, should not include unrealistic assumptions or forecasts. It should be noted that, actual results could materially differ from estimates taking into account the fact that they are not based on historical facts but are driven from expectations, beliefs, plans, targets and other factors which are beyond the control of our Company. As a result, forward-looking statements should not be fully trusted or taken as granted. Forward-looking statements should be considered valid only considering the conditions prevailing at the time of the announcement. In cases where it is understood that forward-looking statements are no longer achievable, such matter will be announced to the public and the statements will be revised. However, the decision to make a revision is a result of a subjective evaluation. Therefore, it should be noted that, when a party is coming to a judgement based on estimates and forward-looking statements, our Company may not have made a revision at that particular time. Our Company makes no commitment to make regular revisions which would fully cover changes in every parameter. New factors may arise in the future which may not be possible to foresee at this moment in time.



Operational and Financial Highlights

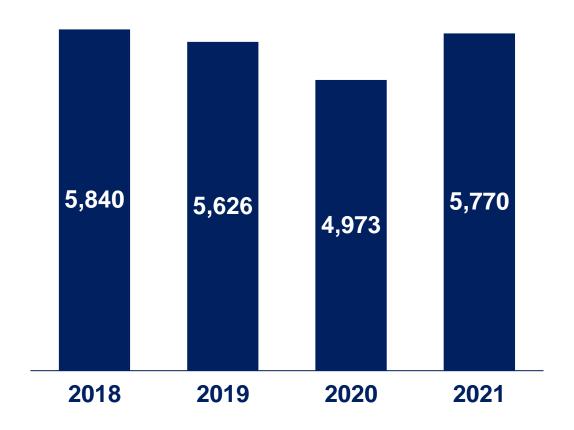


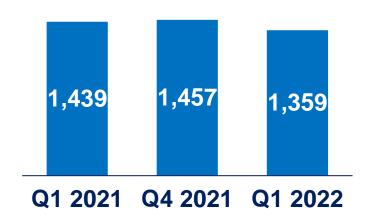
Operational Highlights	2020	2021	3M 2021	3M 2022	Change (3M)
Liquid Steel Production (000 tons)	4,973	5,770	1,439	1,359	-5.6%
Flat Steel Production (000 tons)	3,827	4,558	1,115	1,013	-9.1%
Long Steel Production (000 tons)	992	857	208	275	32.2%
Flat Steel Shipments (000 tons)	3,925	4,364	957	1,073	12.1%
Long Steel Shipments (000 tons)	1,006	846	205	258	25.9%
					(0.1)
Financial Highlights	2020	2021	3M 2021	3M 2022	Change (3M)
Net Sales Revenue (USD mn)	2,416	4,318	755	1,122	48.6%
EBITDA (USD mn)	525	1,647	275	334	21.5%
Net Profit (USD mn)	346	765	143	191	33.6%



Liquid Steel Production (000 tons)











Crude Steel Capacity Utilization Ratio





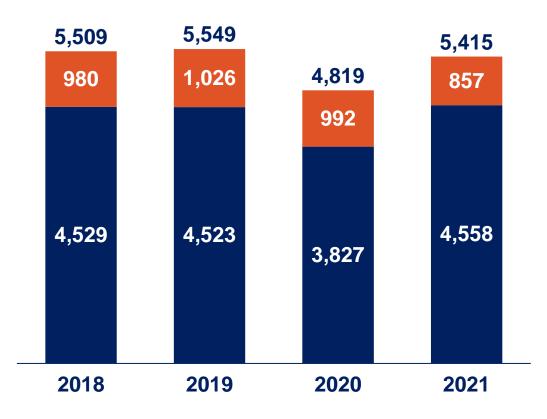


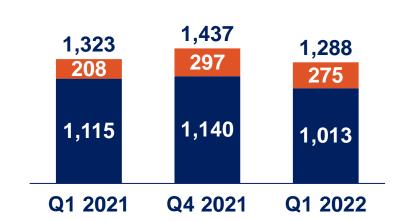




Production (000 tons)







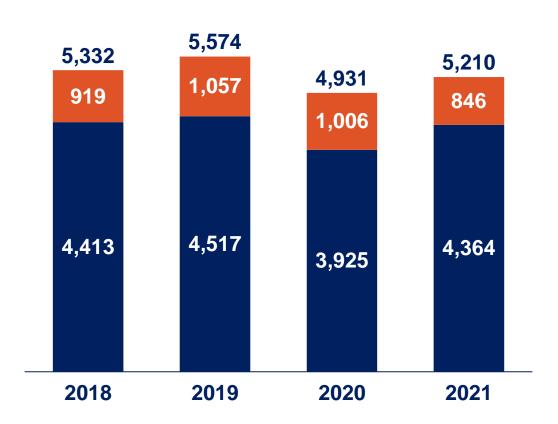


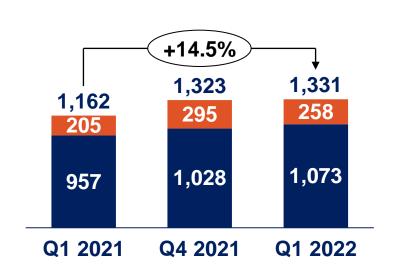


Sales Volume (000 tons)



Total sales volume increased by 14.5% YoY in Q1 2022.





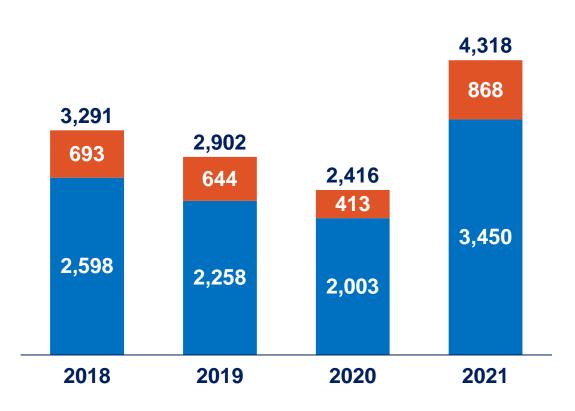


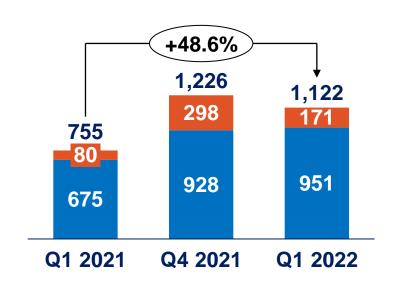


Net Sales Revenue (USD mn)



Total sales revenue increased by 48.6% YoY in Q1 2022.



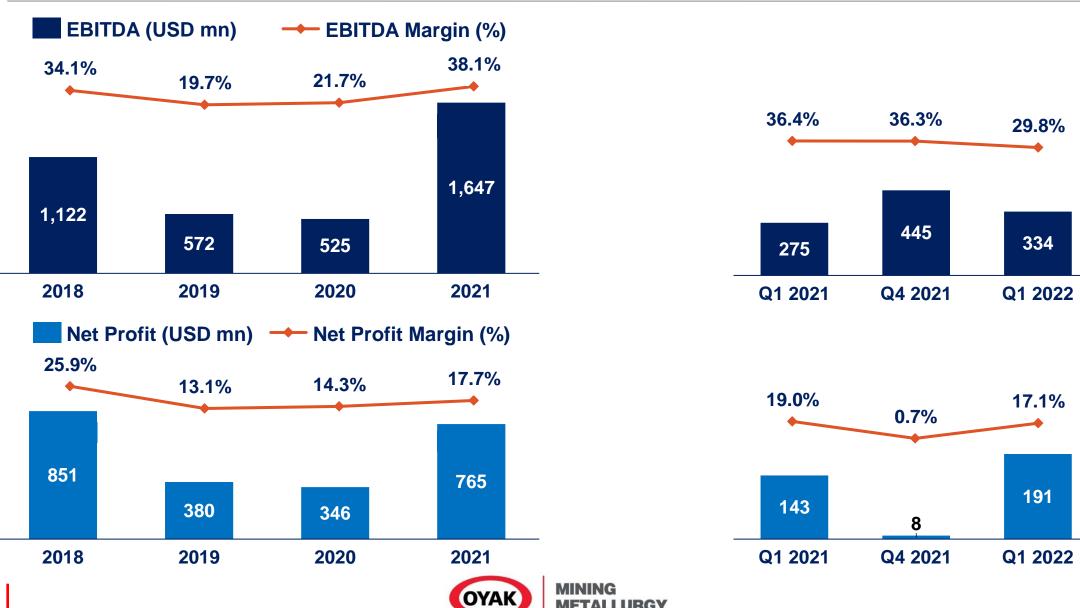






EBITDA & Net Profit

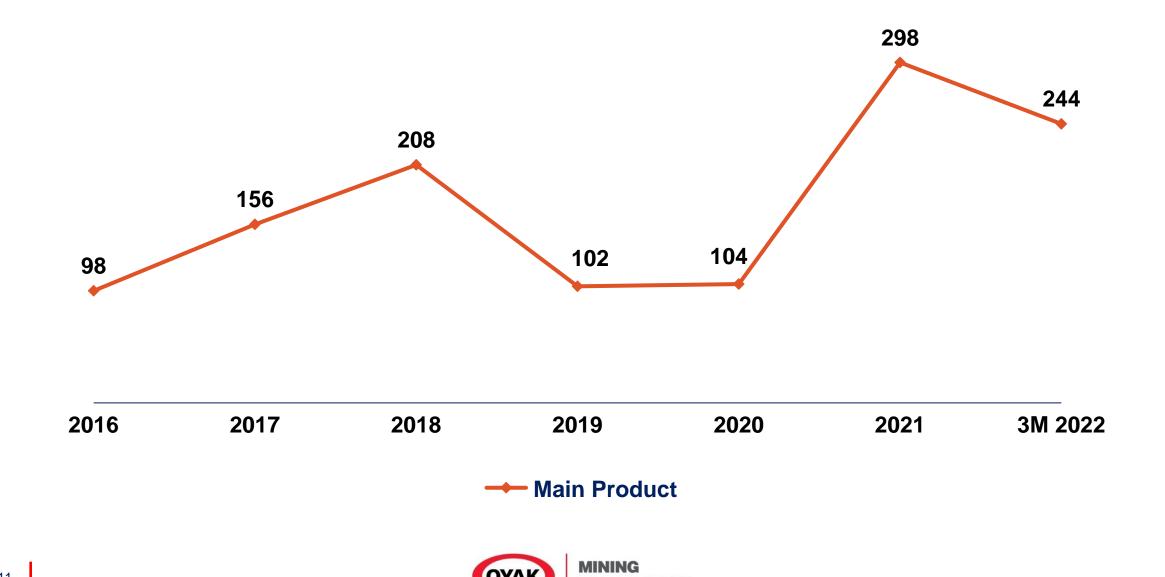




METALLURGY

EBITDA per Ton (USD/ton)

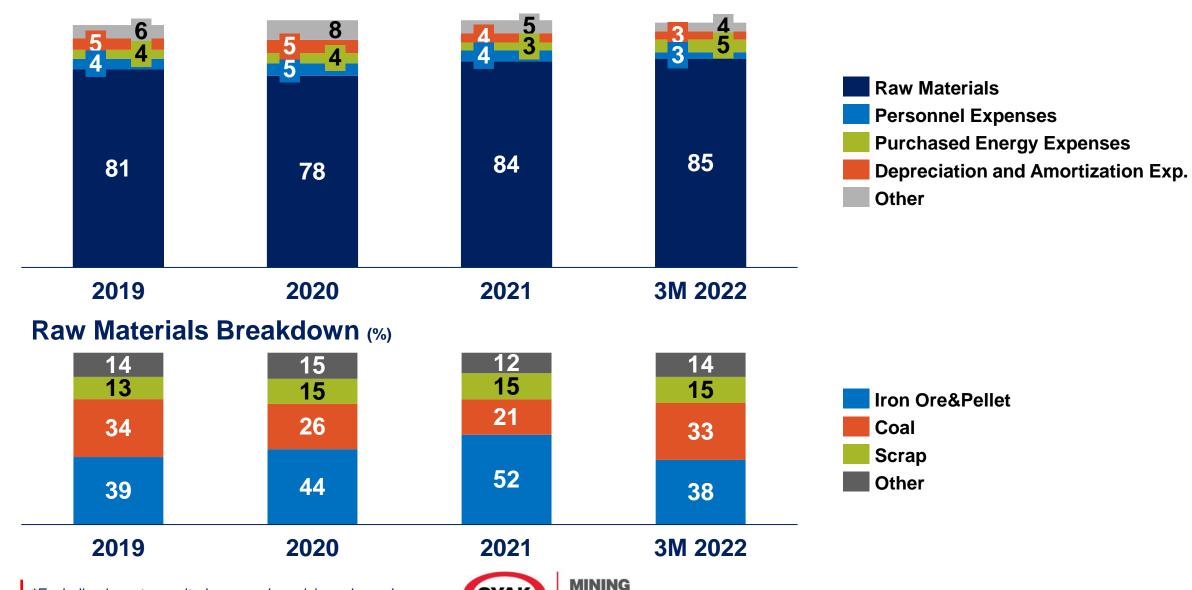




METALLURGY

Cost of Sales Breakdown* (%)



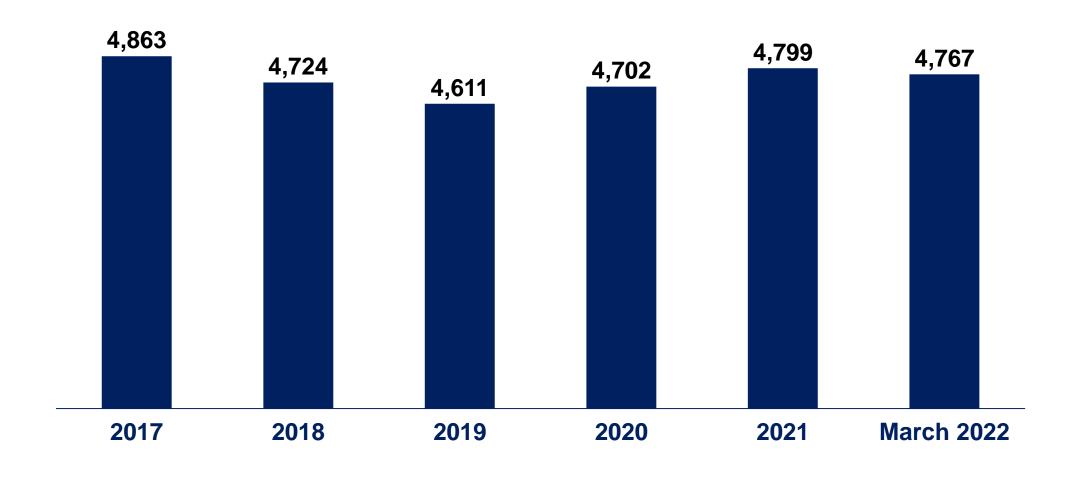


METALLURGY

OYAK

Number of Employees







Appendix – EBITDA Detail



	Note	01.01.2022- 31.03.2022 (Thousand USD)	01.01.2022- 31.03.2022 (Thousand TRY)
Presentation Currency Translation	2.1		13.9020
Operating Profit Depreciation and Amortisation Expenses		307,592 26,844	4,276,117 373,177
Cost of Sales	13	25,653	356,626
Marketing Expenses	14	1,012	14,069
General Administrative Expenses	14	179	2,482
POA Classification		(20)	(239)
Interest Income for Overdue Receivables	14	(12)	(161)
Rediscount Income	14	(8)	(78)
		334,416	4,649,055





İsdemir Investor Relations

investorrelations@erdemir.com.tr | www.isdemir.com.tr/investor-relations/ | +90 216 578 80 61

