





2020 12 Months Investor Presentation

11.02.2021



Disclaimer



İskenderun Demir ve Çelik A.Ş. (İsdemir) may, when necessary, make written or verbal announcements about forward-looking information, expectations, estimates, targets, assessments and opinions. Isdemir has made the necessary arrangements about the amounts and results of such information through its Disclosure Policy. As stated in related policy, information contained in forward-looking statements, whether verbal or written, should not include unrealistic assumptions or forecasts. It should be noted that, actual results could materially differ from estimates taking into account the fact that they are not based on historical facts but are driven from expectations, beliefs, plans, targets and other factors which are beyond the control of our Company. As a result, forward-looking statements should not be fully trusted or taken as granted. Forward-looking statements should be considered valid only considering the conditions prevailing at the time of the announcement. In cases where it is understood that forward-looking statements are no longer achievable, such matter will be announced to the public and the statements will be revised. However, the decision to make a revision is a result of a subjective evaluation. Therefore, it should be noted that, when a party is coming to a judgement based on estimates and forward-looking statements, our Company may not have made a revision at that particular time. Our Company makes no commitment to make regular revisions which would fully cover changes in every parameter. New factors may arise in the future which may not be possible to foresee at this moment in time.



Operational and Financial Highlights

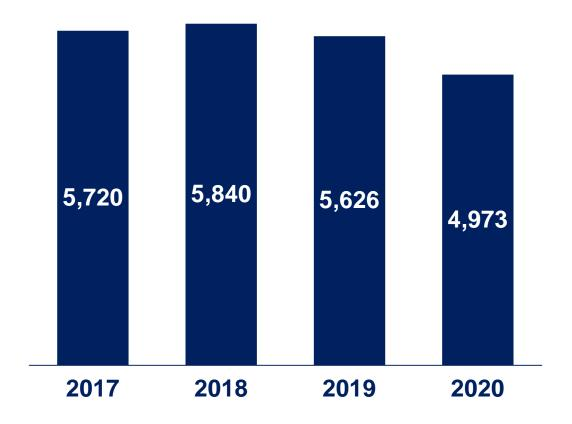


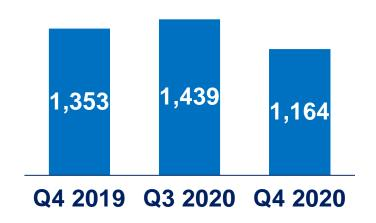
Operational Highlights	2018	2019	2020	Growth (YoY)
Liquid Steel Production (000 tons)	5,840	5,626	4,973	-11.6%
Flat Steel Production (000 tons)	4,529	4,523	3,827	-15.4%
Long Steel Production (000 tons)	980	1,026	992	-3.3%
Flat Steel Shipments (000 tons)	4,413	4,517	3,925	-13.1%
Long Steel Shipments (000 tons)	919	1,057	1,006	-4.8%
Financial Highlights	2018	2019	2020	Growth (YoY)
Net Sales Revenue (USD mn)	3,291	2,902	2,416	-16.7%
EBITDA (USD mn)	1,122	572	525	-8.2%
Net Profit (USD mn)	851	380	346	-8.9%



Liquid Steel Production (000 tons)



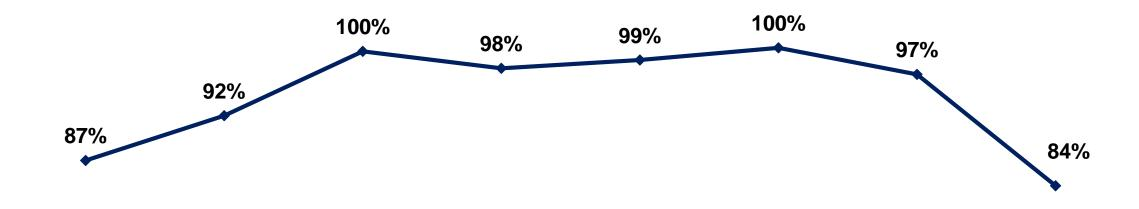






Crude Steel Capacity Utilization Ratio











Production (000 tons)







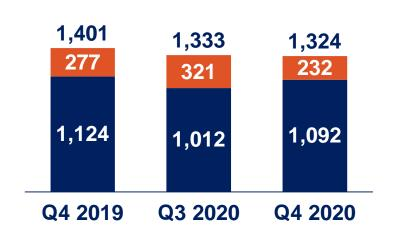




Sales Volume (000 tons)







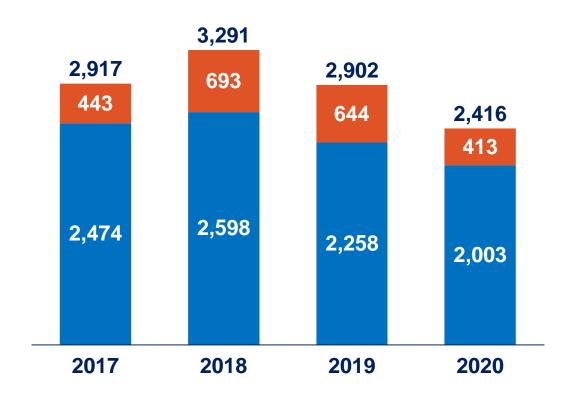


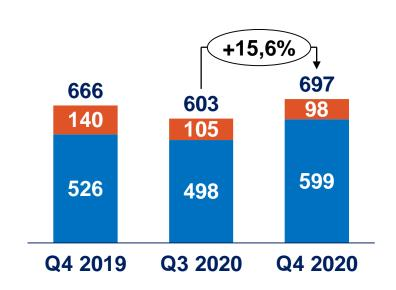


Net Sales Revenue (USD mn)



Total sales revenue increased by 15.6% QoQ in 4Q 2020



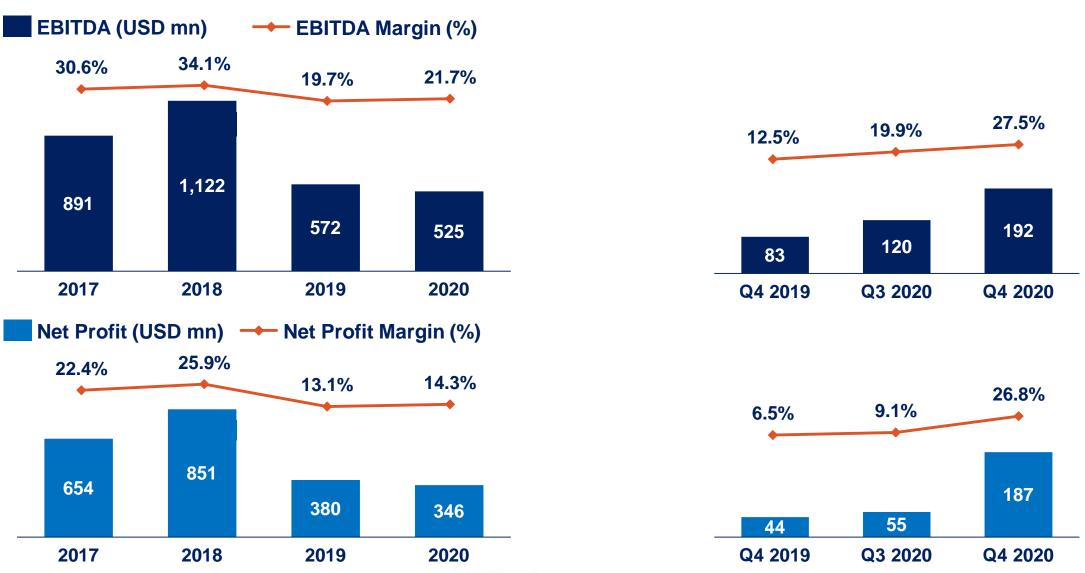






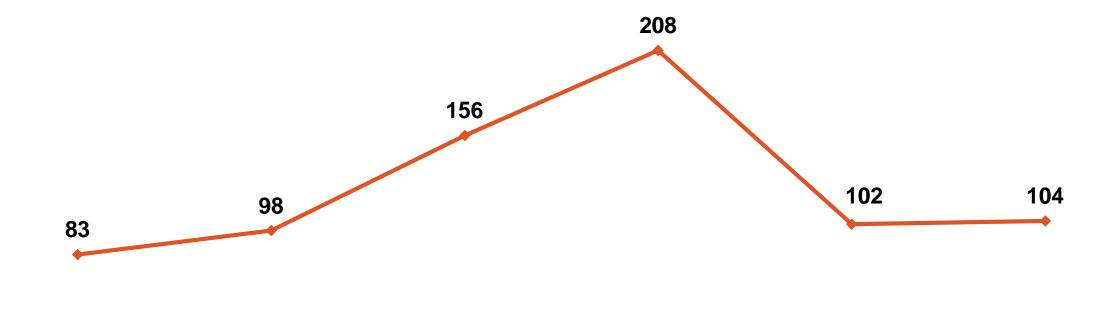
EBITDA & Net Profit





EBITDA per Ton (USD/ton)





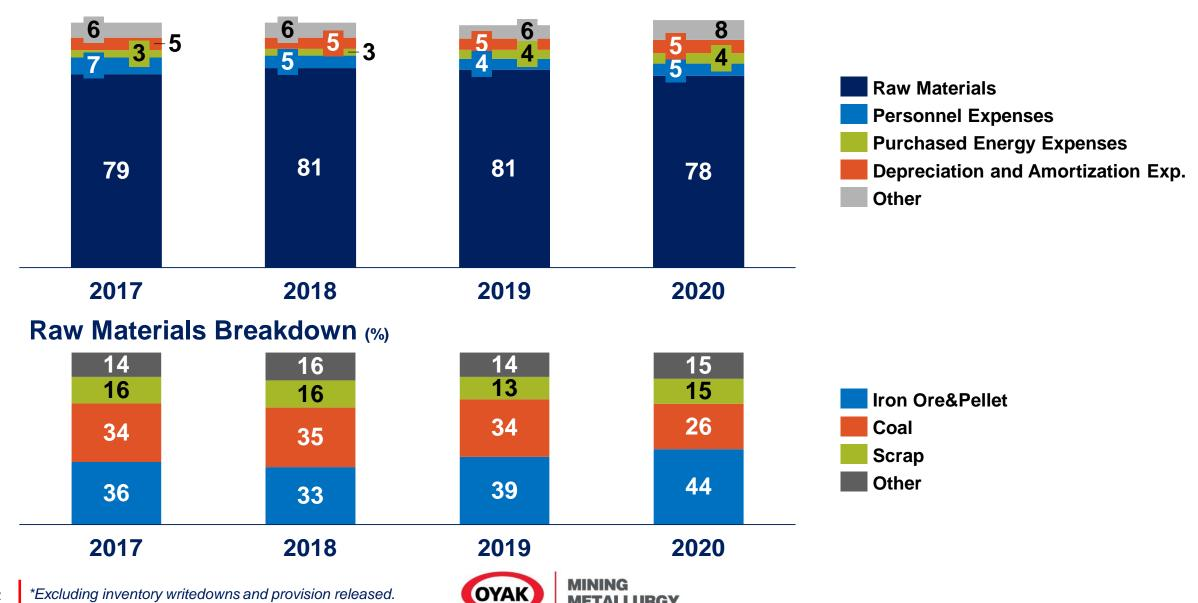


→ Main Product



Cost of Sales Breakdown* (%)

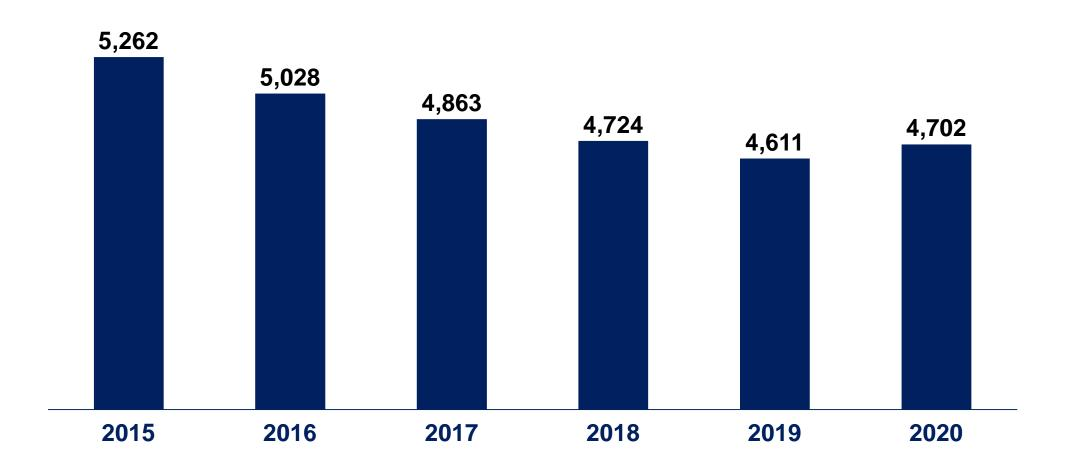




METALLURGY

Number of Employees







Appendix – EBITDA Detail



	Note	01.01.2020- 31.12.2020 (Thousand USD)	01.01.2020- 31.12.2020 (Thousand TRY)
Presentation Currency Translation	2.1		7.0055
Operating Profit		437,326	3,063,693
Depreciation and Amortisation Expenses		108,967	763,364
Cost of Sales	23	105,232	737,201
Marketing Expenses	25	3,115	21,819
General Administrative Expenses	25	620	4,344
POA Classification		(21,124)	(147,989)
Share Transfer Agreement Receivable Incomes	26	(20,920)	(146,556)
Interest Income for Overdue Receivables	26	(135)	(945)
Rediscount Income	26	(69)	(488)
		525,169	3,679,068





İsdemir Investor Relations

investorrelations@erdemir.com.tr | www.isdemir.com.tr/investor-relations/ | +90 216 578 80 61

