





2018 12 Months Investor Presentation

07.02.2019



Disclaimer



İskenderun Demir ve Çelik A.Ş. (İsdemir) may, when necessary, make written or verbal announcements about forward-looking information, expectations, estimates, targets, assessments and opinions. Isdemir has made the necessary arrangements about the amounts and results of such information through its Disclosure Policy. As stated in related policy, information contained in forward-looking statements, whether verbal or written, should not include unrealistic assumptions or forecasts. It should be noted that, actual results could materially differ from estimates taking into account the fact that they are not based on historical facts but are driven from expectations, beliefs, plans, targets and other factors which are beyond the control of our Company. As a result, forward-looking statements should not be fully trusted or taken as granted. Forward-looking statements should be considered valid only considering the conditions prevailing at the time of the announcement. In cases where it is understood that forward-looking statements are no longer achievable, such matter will be announced to the public and the statements will be revised. However, the decision to make a revision is a result of a subjective evaluation. Therefore, it should be noted that, when a party is coming to a judgement based on estimates and forward-looking statements, our Company may not have made a revision at that particular time. Our Company makes no commitment to make regular revisions which would fully cover changes in every parameter. New factors may arise in the future which may not be possible to foresee at this moment in time.



Operational and Financial Highlights



Operational Highlights	2016	2017	2018	Growth (YoY)
Liquid Steel Production (000 tons)	5,665	5,720	5,840	2.1%
Flat Steel Production (000 tons)	3,880	4,259	4,529	6.3%
Long Steel Production (000 tons)	1,572	1,328	980	-26.2%
Flat Steel Shipments (000 tons)	3,937	4,249	4,412	3.8%
Long Steel Shipments (000 tons)	1,587	1,365	920	-32.6%

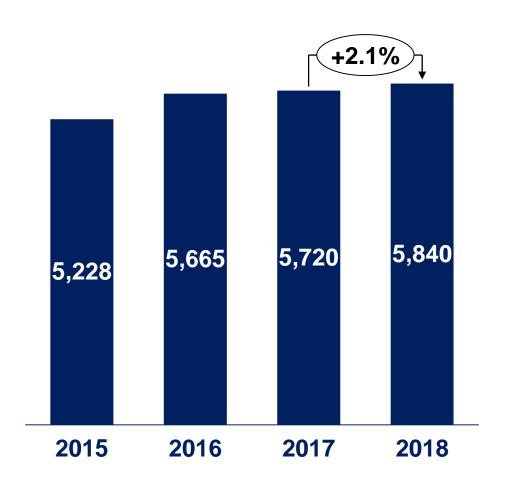
Financial Highlights	2016	2017	2018	Growth (YoY)
Net Sales Revenue (USD mn)	2,147	2,917	3,291	12.8%
EBITDA (USD mn)	536	891	1,122	25.9%
Net Profit (USD mn)	312	654	851	30.1%

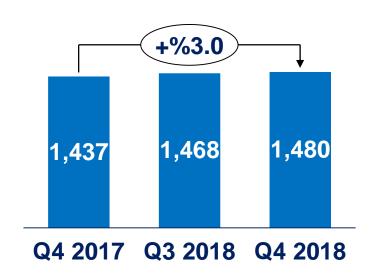


Liquid Steel Production (000 tons)



Liquid steel production increased by 3.0% YoY in Q4 2018.

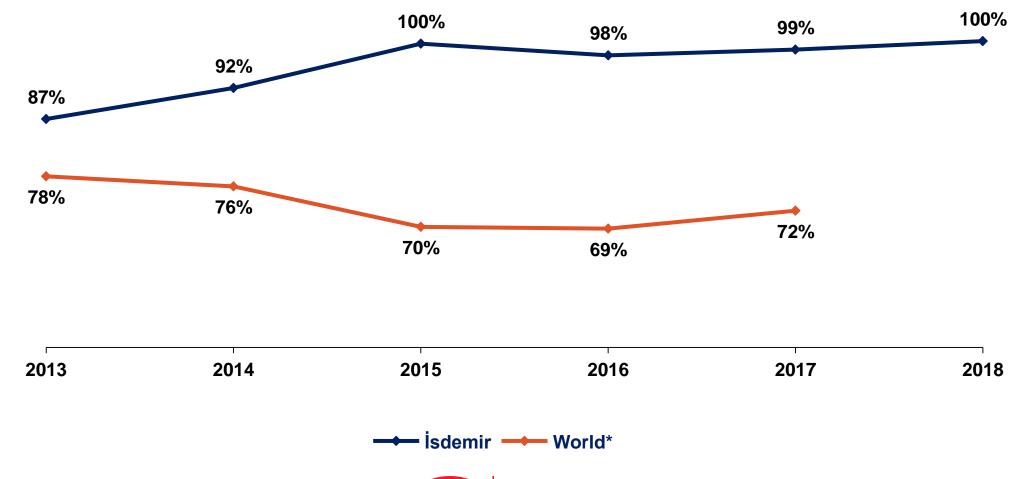






Crude Steel Capacity Utilization Ratio



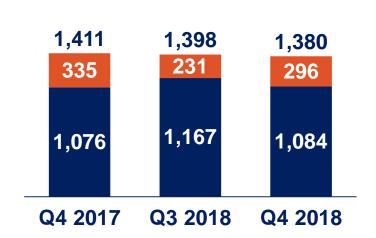


Production (000 tons)



Flat production increased by 6.3% YoY in 2018.





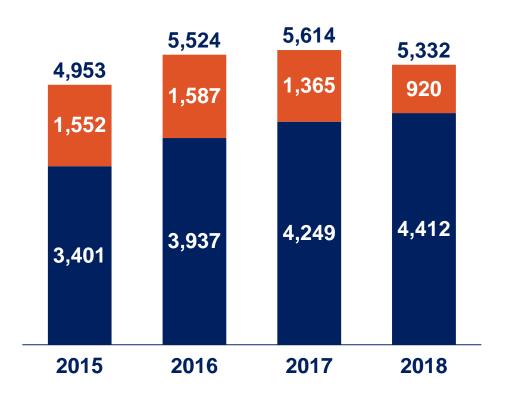


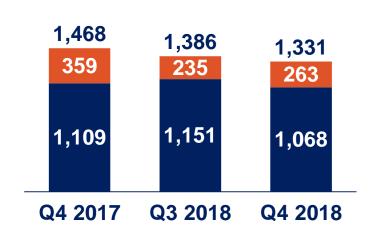


Sales Volume (000 tons)



Flat sales increased by 3.8% YoY 2018.





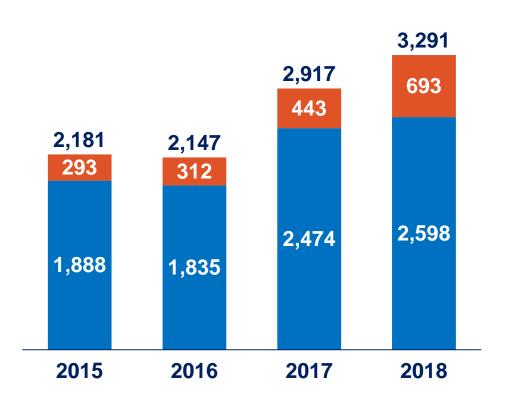


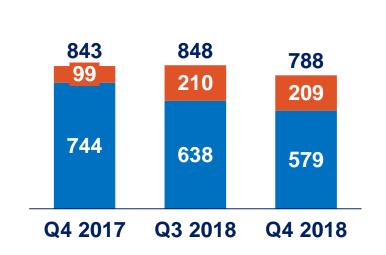


Net Sales Revenue (USD mn)



Net sales revenue increased by 12.8% YoY in 2018.









EBITDA & Net Profit



31.6%

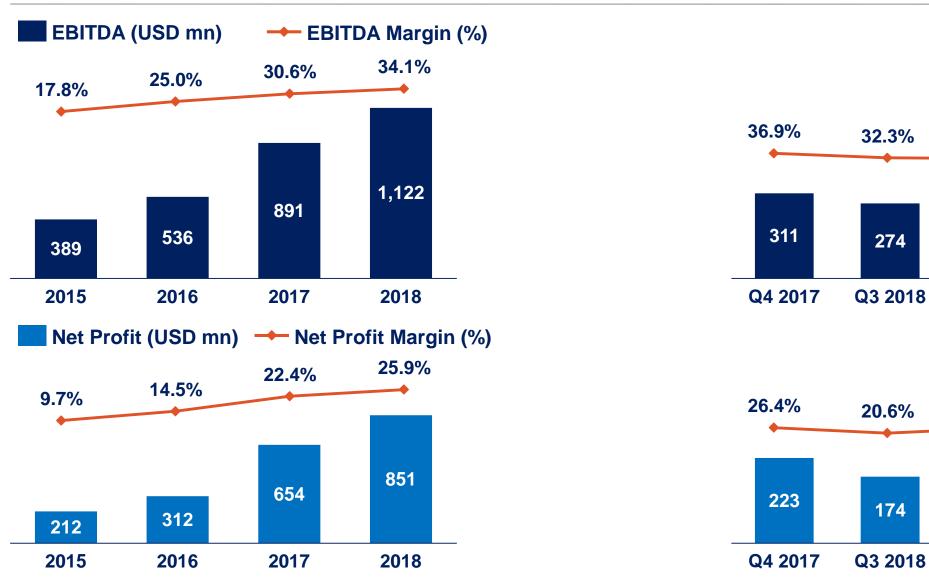
249

Q4 2018

26.3%

207

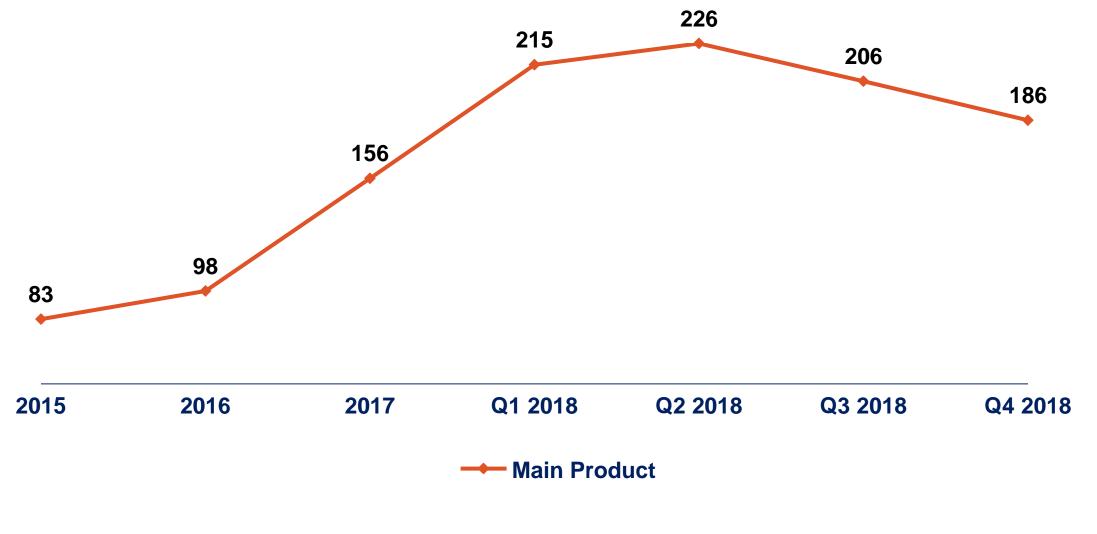
Q4 2018





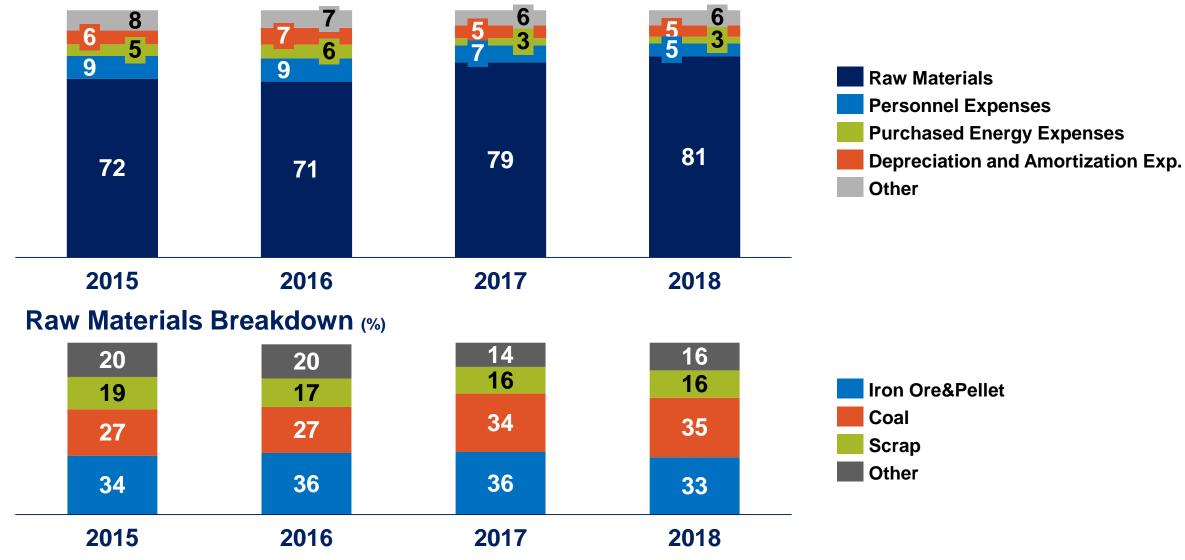
EBITDA per Ton (USD/ton)





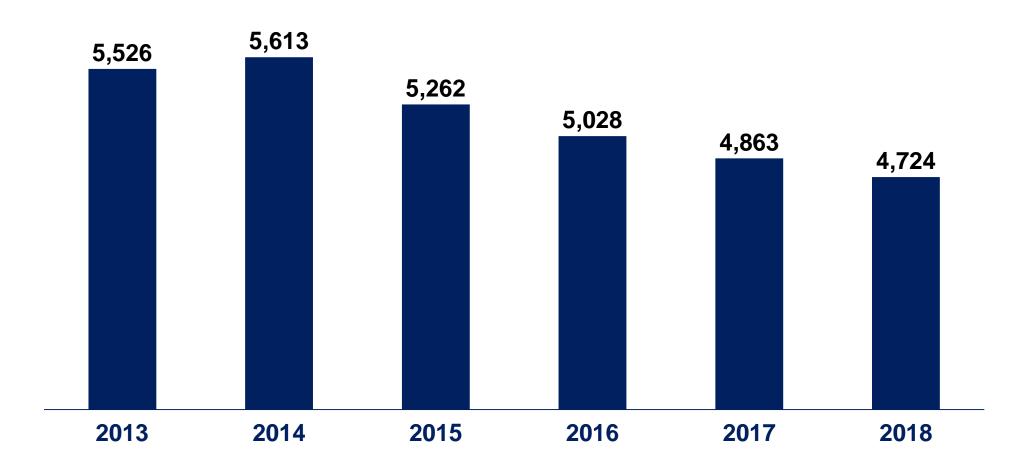
Cost of Sales Breakdown* (%)





Number of Employees









İsdemir Investor Relations

