





2019 3 Months Investor Presentation

26.04.2019



Disclaimer



İskenderun Demir ve Çelik A.Ş. (İsdemir) may, when necessary, make written or verbal announcements about forward-looking information, expectations, estimates, targets, assessments and opinions. Isdemir has made the necessary arrangements about the amounts and results of such information through its Disclosure Policy. As stated in related policy, information contained in forward-looking statements, whether verbal or written, should not include unrealistic assumptions or forecasts. It should be noted that, actual results could materially differ from estimates taking into account the fact that they are not based on historical facts but are driven from expectations, beliefs, plans, targets and other factors which are beyond the control of our Company. As a result, forward-looking statements should not be fully trusted or taken as granted. Forward-looking statements should be considered valid only considering the conditions prevailing at the time of the announcement. In cases where it is understood that forward-looking statements are no longer achievable, such matter will be announced to the public and the statements will be revised. However, the decision to make a revision is a result of a subjective evaluation. Therefore, it should be noted that, when a party is coming to a judgement based on estimates and forward-looking statements, our Company may not have made a revision at that particular time. Our Company makes no commitment to make regular revisions which would fully cover changes in every parameter. New factors may arise in the future which may not be possible to foresee at this moment in time.



Operational and Financial Highlights



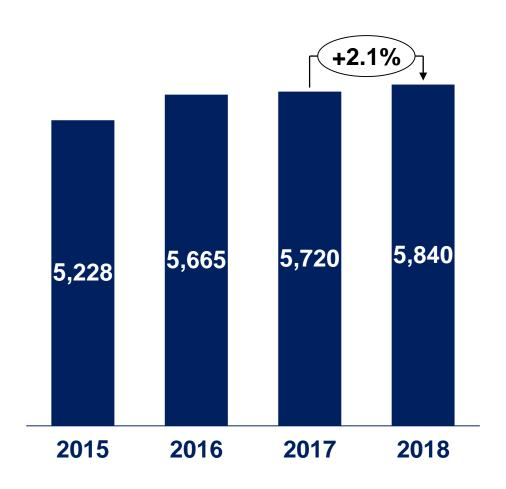
Operational Highlights	2017	2018	3M 2018	3M 2019	Growth (YoY)
Liquid Steel Production (000 tons)	5,720	5,840	1,446	1,418	-1.9%
Flat Steel Production (000 tons)	4,259	4,529	1,093	1,040	-4.8%
Long Steel Production (000 tons)	1,328	980	251	315	25.5%
Flat Steel Shipments (000 tons)	4,249	4,412	1,024	1,076	5.1%
Long Steel Shipments (000 tons)	1,365	920	249	336	34.9%

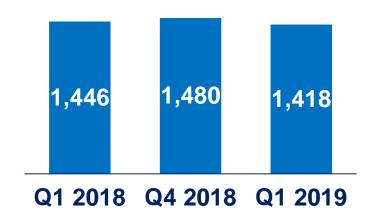
Financial Highlights	2017	2018	3M 2018	3M 2019	Growth (YoY)
Net Sales Revenue (USD mn)	2,917	3,291	781	758	-2.9%
EBITDA (USD mn)	891	1,122	281	169	-39.9%
Net Profit (USD mn)	654	851	207	98	-52.7%



Liquid Steel Production (000 tons)



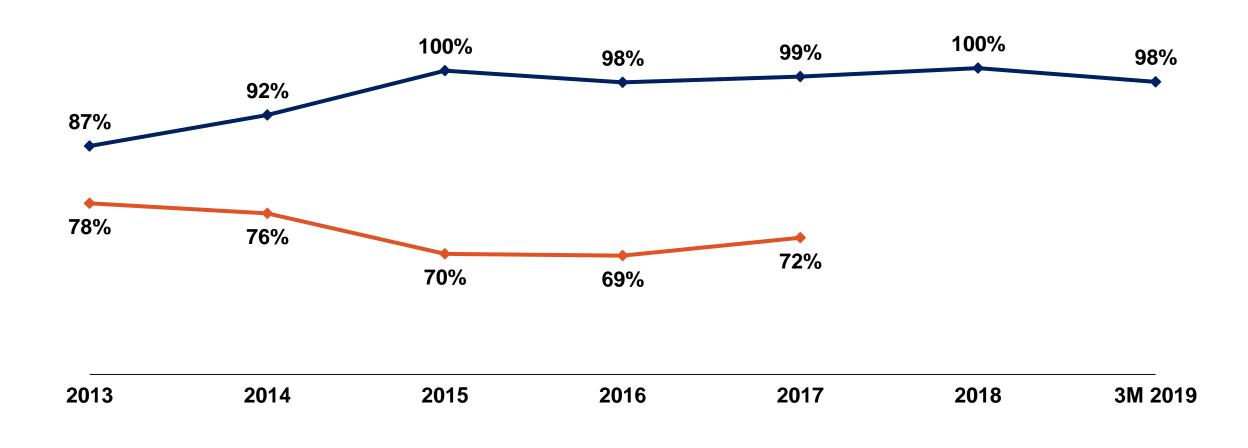






Crude Steel Capacity Utilization Ratio

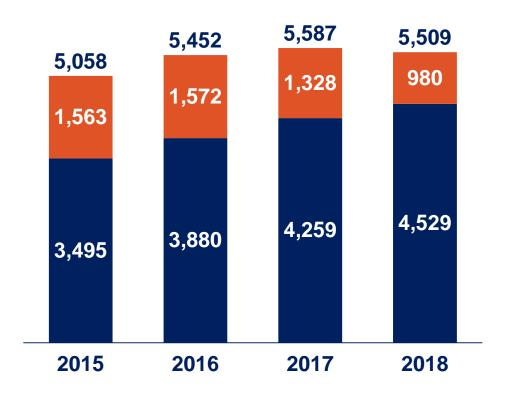


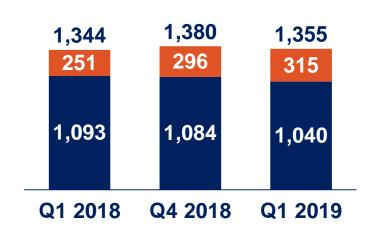


→ İsdemir → World*

Production (000 tons)







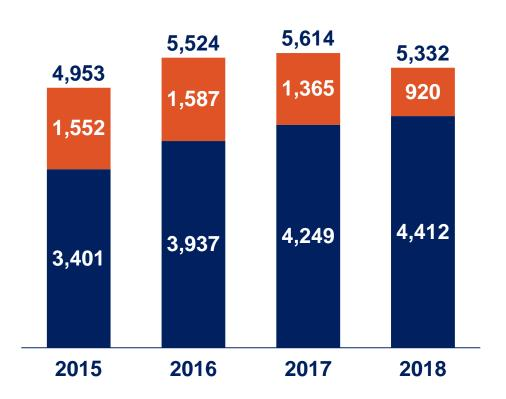


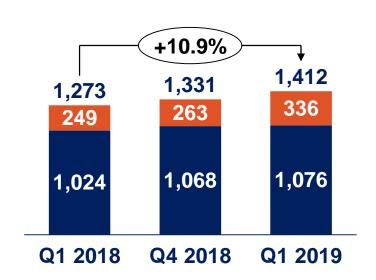


Sales Volume (000 tons)



Total sales increased by 10.9% YoY in Q1 2019.





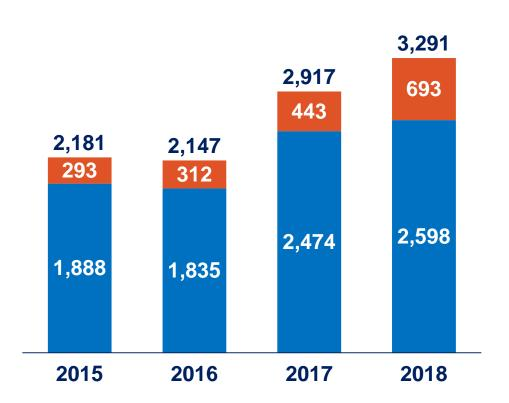


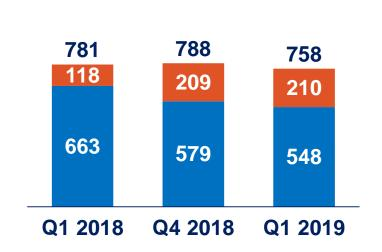


Net Sales Revenue (USD mn)



Export revenue increased by 78.0% YoY in Q1 2019.



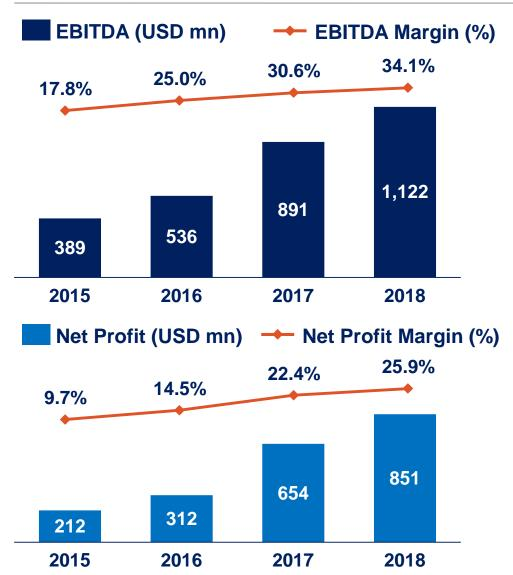






EBITDA & Net Profit







207

Q4 2018

98

Q1 2019

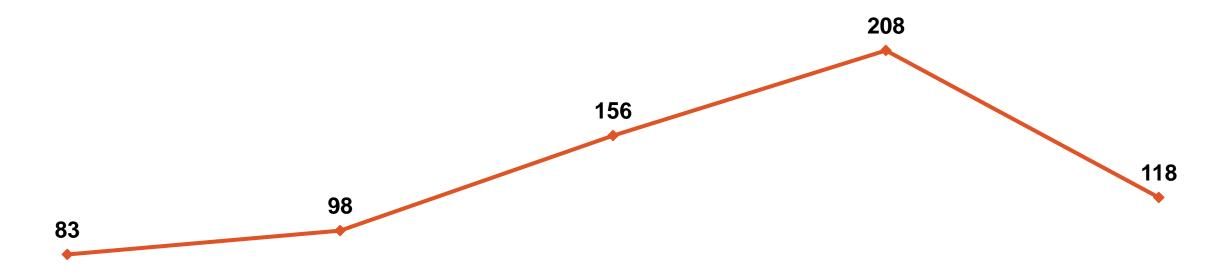
207

Q1 2018



EBITDA per Ton (USD/ton)





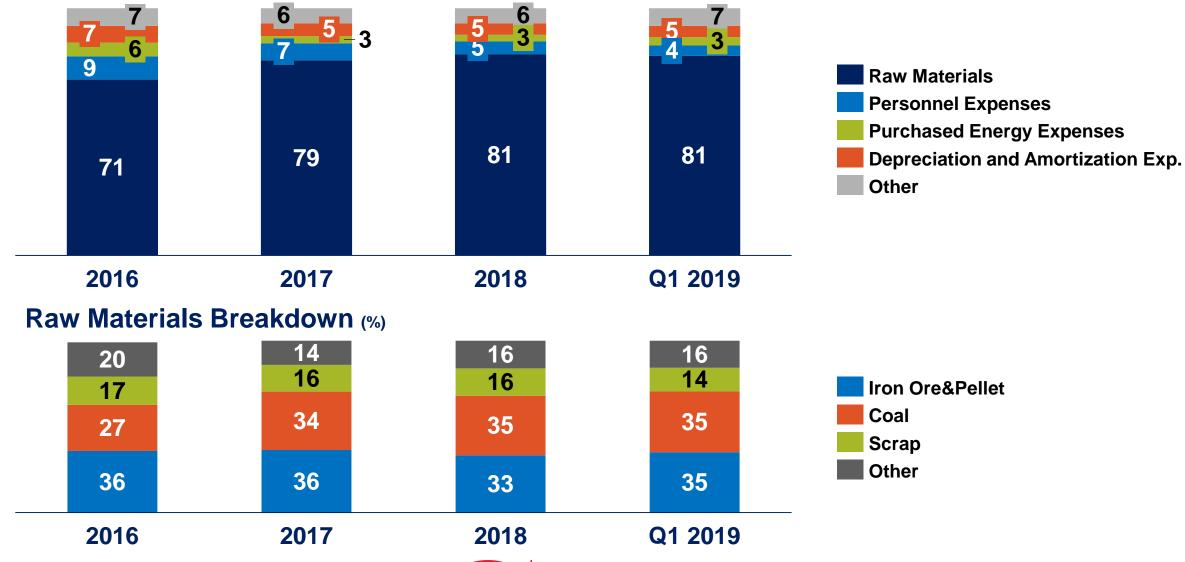


→ Main Product



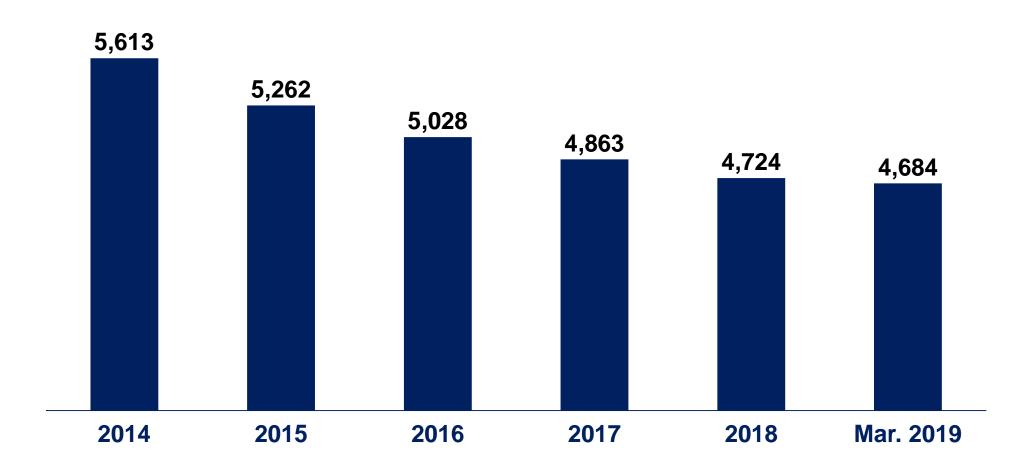
Cost of Sales Breakdown* (%)





Number of Employees







Appendix – EBITDA Detail



	Note	01.01.2019- 31.03.2019 (Thousand USD)	01.01.2019- 31.03.2019 (Thousand TRY)
Presentation Currency Translation	2.1		5.3578
Operating Profit		141,109	756,034
Depreciation and Amortisation Expenses		28,224	151,218
Cost of Sales	14	27,236	145,925
Marketing Expenses	15	836	4,481
General Administrative Expenses	15	152	812
POA Classification		(16)	(87)
Interest Income for Overdue Receivables	15	(5)	(25)
Rediscount Expenses	15	(11)	(62)
		169,317	907,165





İsdemir Investor Relations

